Quantitative Easing: Entrance and Exit Strategies

by

Alan S. Blinder, Princeton University

CEPS Working Paper No. 204 March 2010

Acknowledgements: Paper prepared for the Homer Jones Memorial Lecture at the Federal Reserve Bank of St. Louis, April 1, 2010. I am grateful to Gauti Eggertsson, Todd Keister, Jamie McAndrews, Paul Mizen, John Taylor, Alexander Wolman, and Michael Woodford for extremely useful comments on an earlier draft, and to Princeton's Center for Economic Policy Studies for research support.

Apparently, it *can* happen here. On December 16, 2008, the Federal Open Market Committee (FOMC), in an effort to fight what was shaping up to be the worst recession since 1937, reduced the federal funds rate to nearly zero. From then on, with all of its conventional ammunition spent, the Federal Reserve was squarely in the brave new world of *quantitative easing*. Chairman Ben Bernanke tried to call the Fed's new policies "credit easing," probably to differentiate them from what the Bank of Japan had done earlier in the decade, but the label did not stick. ²

Roughly speaking, quantitative easing refers to changes in the composition and/or size of the central bank's balance sheet that are designed to ease liquidity and/or credit conditions.

Presumably, reversing these policies constitutes "quantitative tightening," but nobody seems to use that terminology. The discussion refers instead to the "exit strategy," indicating that quantitative easing ("QE") is looked upon as something aberrant. I will adhere to that nomenclature here.

This lecture begins by sketching the conceptual basis for QE: why it might be appropriate, and how it is supposed to work. I then turn, first, to the Fed's *entrance* strategy—which is presumably in the past, and then to the Fed's *exit* strategy—which is still mostly in the future. Both invite some brief comparisons with the Japanese experience between 2001 and 2006. Finally, I take up some questions about central bank independence raised by quantitative easing before briefly wrapping up.

¹ Specifically, the FOMC cut the funds rate to a range between zero and 25 basis points. In practice, funds have mostly traded around 10-15 basis points ever since.

² As will be clear later, the Fed's approach and the BoJ's approach *were* different.

The conceptual basis for quantitative easing: the liquidity trap

To begin with the obvious, I think every student of monetary policy believes that the central bank's conventional policy instrument—the overnight interest rate ("federal funds" in the United States)—is more powerful and reliable than quantitative easing. So why would any rational central banker ever resort to QE? The answer is pretty clear: Under extremely adverse circumstances, a central bank can cut the nominal interest rate all the way to zero and still be unable to stimulate its economy sufficiently. Such a situation, in which the nominal rate hits its zero lower bound, has come to be called a "liquidity trap" (Krugman, 1998), although that terminology differs somewhat from Keynes' original meaning. A

Let's review the underlying logic. The presumption is that real interest rates (r), not nominal interest rates (i), are what mainly matter for, say, aggregate demand. In deep recessions, monetary policymakers often need to push real rates ($r = i - \pi$, where π is the rate of inflation) into negative territory. But once i hits zero, the central bank cannot force it down any further, which leaves r "stuck" at $-\pi$, which is small or possibly even positive. In any case, once i=0, conventional monetary policy is "out of bullets."

Actually, the situation is even worse than that. Recall Milton Friedman's (1968) warning against fixing the *nominal* interest rate when inflation is either rising or falling: Doing so invites dynamic instability. Well, once the nominal rate is stuck at zero, it is, of course, fixed. If inflation then falls, the real interest rate will rise further, thereby squeezing the economy even more. This is a recipe for deflationary implosion.

³ Another argument is that a central bank might want to "save its bullets" for an even more dire situation. This argument was effectively debunked by Reifschneider and Williams (2002).

⁴ The Keynesian liquidity trap arises at the point where the demand function for money becomes infinitely elastic, which could happen at a non-zero interest rate.

⁵ The difference between *ex ante* expected inflation and *ex post* actual inflation is not important for this purpose.

Enter quantitative easing. Suppose that, while the *riskless overnight* rate is constrained to zero, the central bank has some unconventional policy instruments that it can use to reduce interest rate *spreads*—such as term premiums and/or risk premiums. If flattening the yield curve and/or shrinking risk premiums can boost aggregate demand, then monetary policy is not powerless at the zero lower bound. In that case, a central bank that pursues QE with sufficient vigor can break the potentially vicious downward cycle of deflation, weaker aggregate demand, more deflation, and so on.

What might such an arsenal of unconventional weapons contain? While the following list is hypothetical and conceptual, every item on it has a clear counterpart in something the Federal Reserve has actually done.

First, suppose the objective is to flatten the yield curve, perhaps because long rates have more powerful effects on spending than short rates. There are two main options. One is to utilize "open-mouth policy." The central bank can commit to keeping the overnight rate at or near zero either for, say, "an extended period" (or some such phrase) or until, say, inflation rises above a certain level. To the extent that the (rational) expectations theory of the term structure is valid, and the commitment is credible, doing so should reduce long rates and thereby stimulate demand. But this would not normally be considered quantitative easing because no quantity on the central bank's balance sheet is affected.

The QE approach to the term structure is straightforward: Use otherwise-conventional open-market purchases to acquire longer-term government securities instead of the short-term bills that central banks normally buy. If arbitrage along the yield curve is imperfect, perhaps

⁶ Here I exclude exchange-rate policy from monetary policy. Depreciating the exchange rate may be another option (see Svensson, 2003), though not when the whole world is in a slump.

⁷ While the expectations theory of the term structure with rational expectations fails every empirical test (see, for example, Blinder (2004, Chapter 3)), long rates do seem to move in the right direction, if not by the right amount.

because asset-holders have "preferred habitats," then such operations can push long rates down by shrinking term premiums.⁸

The second target of QE is risk or liquidity spreads. Every private debt instrument, even bank deposits and AAA bonds, pays a spread over Treasuries for one or both of these reasons. Since private borrowing, lending, and spending decisions presumably depend on (risky) non-Treasury rates, reducing their spreads over (riskless) Treasuries will reduce the interest rates that matter for actual transactions *even if riskless rates are unchanged*.

How might a central bank accomplish that? The most obvious approach is to buy any of a wide variety of risky and/or less liquid assets, paying either by selling some Treasuries out of its portfolio, which would change the *composition* of its balance sheet, or by creating new base money, which would increase the *size* of its balance sheet. Either variant can be said to constitute QE, and its effectiveness depends on the degree of substitutability across the assets being traded. As we know, buying X and selling Y does nothing if X and Y are perfect substitutes. Fortunately, it seems unlikely that, say, mortgage-backed securities (MBS) are perfect substitutes for Treasuries—certainly not in a crisis.

The Fed's entrance strategy

With this conceptual framework in mind, I turn now to what the Federal Reserve actually

-

⁸ The preferred habitat theory is due to Modigliani and Sutch (1966). It is one rationale, for example, for "Operation Twist," which sought to bring down long rates while raising short rates in the early 1960s. Operation Twist, however, was not widely viewed as successful.

⁹ In practice, it can be difficult to distinguish between spreads due to risk and spreads due to illiquidity. After all, illiquidity is one element of the riskiness of an asset. Hereafter, I will simply refer to risk spreads.

¹⁰ Alternatively, if it has the legal authority, the central bank could (partially or totally) guarantee some of the risky assets, or make loans to private parties who agree to buy the assets.

¹¹ Curdia and Woodford (2010) argue that the effectiveness of QE works depends on the existence of "credit market frictions" rather than on imperfect substitutability. I think this difference is mostly terminological.

did as it embarked on its new strategy of quantitative easing. Because the messy failure of Lehman Brothers in mid-September 2008 was such a watershed, I begin the story a bit earlier.

Reacting somewhat late to the onset of the financial crisis in the summer of 2007, the FOMC began cutting the federal funds rate on September 18, 2007—starting from an initial setting of 5.25%. While it cut rates rapidly by historical standards, the Fed did not signal any great sense of urgency. It was not until April 30, 2008 that the funds rate got down to 2%, where the FOMC decided to keep it while awaiting further developments. (See Chart 1.)

Perhaps more germane to the QE story, the Fed was neither expanding its balance sheet (see Chart 2) nor increasing bank reserves (see Chart 3) much over this period.

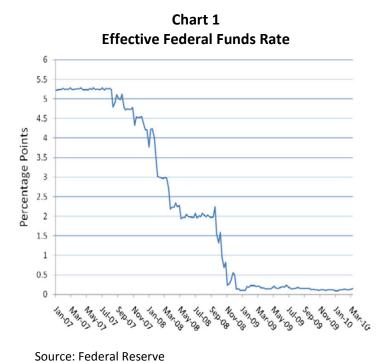
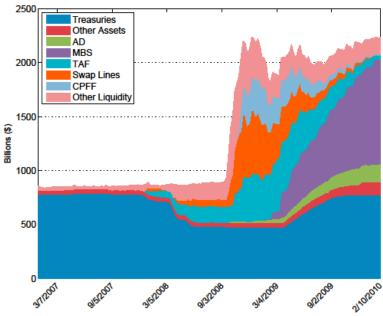
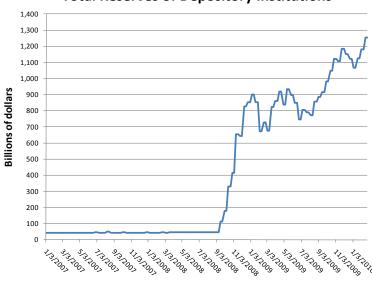


Chart 2
Composition of the Fed's Balance Sheet: Assets Side



Source: Federal Reserve Bank of New York

Chart 3
Total Reserves of Depository Institutions



Source: Federal Reserve

However, the Fed was already engaging in several forms of quantitative easing, even apart from emergency interventions such as the Bear Stearns rescue. To understand these brands of

QE, it is useful to refer to the oversimplified central bank balance sheet just below. Because other balance sheet items are inessential to my story, I omit them.

| Assets | Liabilities and Net Worth |
|---------------------|----------------------------------|
| Treasury securities | Currency |
| Less liquid assets | Bank Reserves |
| Loans | Treasury deposits |
| | |
| | Capital |

The first type of QE showed up entirely on the assets side. Early in 2008, the Fed started selling down its holdings of Treasuries and buying other, less liquid, assets instead. (See Chart 2.) This change in the *composition* of the Fed's portfolio was clearly intended to provide more liquidity (especially more T-bills) to markets that were thirsting for it. The goal was to reduce liquidity premiums. But, of course, the underlying financial situation was deteriorating all the while, and the markets' real problems may have been fears of insolvency, not illiquidity—to the extent you can distinguish between the two.¹²

The second sort of early QE operations began on the liabilities side of the Fed's balance sheet. To assist the Fed, the Treasury started borrowing in advance of its needs (which were not yet as ample as they would become later) and depositing the excess funds in its accounts at the central bank. While these were *fiscal* operations, they enabled the Fed to increase its assets—by purchasing more securities and making more discount window loans (e.g., through TAF, the Term Auction Facility)—without increasing bank reserves (see Chart 3). That's very helpful to a central bank that is a bit timid about stimulating aggregate demand and/or is worried about running out of T-bills to sell, both of which were probably true of the Fed then. But notice that these operations marked the first breaching—however minor—of the wall between fiscal and

7

¹² See, for example, Taylor and Williams (2009).

monetary policy. In addition, the Fed began lending to primary dealers in the immediate aftermath of the Bear Stearns rescue.

Then came the failure of Lehman Brothers, and everything changed, including the Fed's monetary policy.

The FOMC resumed cutting interest rates at its October 10, 2008 meeting, eventually pushing the funds rate all the way down to virtually zero by December 16th. (See Chart 1 again.) More germane to the QE story, the Fed started expanding its balance sheet, its lending operations, and bank reserves immediately and dramatically. (See Charts 2 and 3.)¹³ By the last quarter of 2008, any reservations or hesitation at the Fed about boosting aggregate demand were gone. It was "battle stations."

Total Federal Reserve assets skyrocketed from \$907 billion on September 3, 2008 to \$2.214 *trillion on* November 12, 2008. ¹⁴ (Chart 2.) As this was happening, the Fed was acquiring a wide variety of securities that it had not owned before (e.g., commercial paper) and making types of loans that it had not made before (e.g., to nonbanks). On the liabilities side, bank reserves ballooned from about \$11 billion to an astounding \$594 billion over that same period—and then to \$860 billion on the last day of 2008 (Chart 3). Almost all of this expansion signified increased *excess* reserves, which were a negligible \$2 billion in the month before Lehman collapsed (August) but soared to \$767 billion by December. ¹⁵ Since the Fed's capital barely changed over this short period, its balance sheet became extremely leveraged in the process.

¹³ Taylor (2010) correctly points out that the Fed began expanding its balance sheet substantially even *before* the Federal funds rate hit zero.

¹⁴ Federal Reserve System balance sheets are published weekly, pertaining to Wednesdays. They are available on the Board's website.

¹⁵ These figures are monthly averages.

Specifically, the Fed's leverage (assets divided by capital) soared from about 22:1 to about 53:1.

It was a new world, Tevye. 16

The early stages of the quantitative easing policy were extremely *ad hoc*, reactive, and *institution-based*. The Fed was making things up on the fly, often acquiring assets in the context of rescue operations for specific companies on very short notice, e.g., the Maiden Lane facilities for Bear Stearns and AIG. But, starting with the Commercial Paper Funding Facility (CPFF) in September 2008, and continuing through the MBS purchase program (announced in March 2009), the TALF (Term Asset-Backed Securities Loan Facility, started in March 2009), and others, the Fed's parade of innovative purchase, lending, and guarantee programs took on a more systematic, thoughtful, and *market-based* flavor. The idea now was not so much to save faltering institutions, although that potential need remained, but rather to push down risk premiums, which had soared to dizzying heights during the panic-stricken months of September-November 2008 (and then did so again in February-March 2009). 17

This change in focus was notable. It was also smart, in my view. As mentioned earlier, riskless rates *per se* are almost irrelevant to economic activity. The traditional power of the funds rate derives from the fact that risk premiums between it and the (risky) rates that actually matter—rates on business and consumer loans, mortgages, corporate bonds, and so on—do not change much in normal times. Think of the interest rate on instrument j, say R_i , as being composed of the corresponding riskless rate, r, plus a risk premium specific to that instrument, say ρ_i . Thus $R_i = r + \rho_i$. If the ρ_i change little, then control of r is a powerful tool for manipulating the interest rates that matter—and hence aggregate demand. But when the ρ_i move around a

¹⁶ A central bank can, in principle, operate with negative net worth. Still, that is an uncomfortable position for the central bank to be in.

¹⁷ Michael Woodford points out to me that saving faltering institutions would also be expected to reduce risk spreads.

lot—in this case rising—the funds rate becomes a weak and unreliable policy instrument.

During the panicky periods, in fact, most of the R_i were rising even though r was either constant or falling.

While I will have more to say about the Japanese experience later, one sharp contrast between QE in the U.S. and QE in Japan is worth pointing out right now. The Bank of Japan concentrated its QE on bringing down *term* premiums, mainly by buying long-term government bonds (JGBs). By contrast, until it started buying long-term Treasuries in March 2009, the Fed's QE efforts concentrated on bringing down *risk* premiums, which involved a potpourri of market-by-market policies. It was far more complicated, to be sure, but in my view, also far more effective.

In fact, the one aspect of the Fed's QE campaign of which I have been critical is its purchases of Treasury bonds. The problem in many markets was that the sum $r + \rho_i$, was too high--but mainly because of sky-high risk premiums, not high risk-free rates. Thus the real target of opportunity was clearly ρ_i , not r, which was already low. Furthermore, a steep yield curve provides profitable opportunities for banks to recapitalize themselves without taxpayer assistance. Why undermine that?

In any case, the Fed's QE attack on interest rate spreads appears to have been successful, at least in part. Charts 4 and 5 display two different interest rate spreads, one short term and the other long term. Chart 4 shows the spread between the interest rates on three-month financial commercial paper and three month Treasury bills; Chart 5 shows the spread between Moody's Baa corporate bonds and ten-year Treasury notes. The diagrams differ in details, with, e.g., short rates much more volatile than long rates. But both convey the same basic message:

Once the Fed embarked on QE in a major way, spreads tumbled dramatically. Admittedly, other

things were changing in markets at the same time; so this was hardly a controlled experiment.

Still, the "coincidence" in timing is quite suggestive.

Chart 4
CP vs. T-Bill risk spread

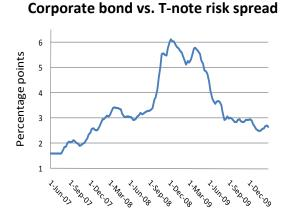


Chart 5

Source: Federal Reserve.

The Fed's exit strategy

The Fed's exit is still in its infancy. Chairman Bernanke first outlined the major components of its strategy in July 2009 Congressional testimony, and then followed that up with a speech in October 2009 and further testimonies in February and March 2010. So by now we have a pretty good picture of the Fed's *planned* exit strategy. Here are the key elements, listed in what may or may not prove to be the correct temporal order: 19

- 1. "In designing its [extraordinary liquidity] facilities, [the Fed] incorporated features...
 aimed at encouraging borrowers to reduce their use of the facilities as financial
 conditions returned to normal." (p. 4n)
- 2. "normalizing the terms of regular discount window loans" (p. 4)

¹⁹ The quoted words are from Bernanke's February 2010 testimony.

¹⁸ Bernanke (2009a, 2009b, 2010a, 2010b).

- 3. "passively redeeming agency debt and MBS as they mature or are repaid" (p. 9)
- 4. "increasing the interest on reserves" (p. 7)²⁰
- 5. "offer depository institutions term deposits, which... could not be counted as reserves." (p. 8)
- 6. "reducing the quantity of reserves" via "reverse repurchase agreements" (p. 7)
- 7. "redeeming or selling securities" (p. 8) in conventional open-market operations.

Notice that this list deftly omits any mention of raising the federal funds rate. But the funds rate will presumably not wait until all the other steps have been completed. Indeed, Bernanke (2010a) noted that "the federal funds rate could for a time become a less reliable indicator than usual of conditions in short-term money markets," so that instead "it is possible that the Federal Reserve could for a time use the interest rate paid on reserves... as a guide to its policy stance" (p. 10). I will return to this not-so-subtle hint shortly.

The first and third items on this list are the parts of "quantitative tightening" that the Fed gets for free, analogous to letting assets run off naturally. As the Fed has noted repeatedly, its special liquidity facilities were designed to be unattractive in normal times, and Item 1 is by now pretty close to complete. The Fed's two commercial paper facilities (one designed to save the money market mutual funds) outlived their usefulness, saw their usage drop to zero, and were officially closed on February 1, 2010. The same was true of the lending facility for primary dealers, the Term Securities Lending Facility, and the extraordinary swap arrangements with foreign central banks. The TAF and the MBS purchase program were just completed, and the TALF is slated to follow suit at the end of June.

 $^{^{20}}$ Congress authorized the payment of interest on bank reserves as part of its October 2008 emergency package.

Item 2 on this list (raising the discount rate) is necessary in order to supplement Item 1 (making borrowing less attractive), and the Fed began doing so with a surprise *inter-meeting* announcement on February 18, 2010. A higher discount rate is also needed to enable the Fed to shift to the "corridor" system discussed below.

Note, however, that all these adjustments in liquidity facilities will still leave the Fed's balance sheet with the Bear Stearns and AIG assets and huge volumes of MBS and GSE debt.

Now that new purchases have stopped, the stocks of these two asset classes will gradually dwindle over time (Item 3 on the list). But unless there are aggressive open-market sales, it will be a long time before the Fed's balance sheet resembles the *status quo ante*.

That brings me to Items 6 and 7 on Bernanke's list, which are two types of conventional contractionary open-market operations, either done via reverse repo (and thus temporary) or outright sales (and thus permanent). Transactions like these have long been familiar to anyone who pays any attention to monetary policy, as are their normal effects on interest rates.

However, there is a key distinction between Items 1 and 3 (lending facilities), on the one hand, and Items 6 and 7 (open market operations), on the other, when it comes to degree of difficulty. Quantitative easing under Item 1, in particular, wears off naturally, on the markets' own rhythm: These special liquidity facilities fall into disuse as and when the market no longer needs them. From the point of view of the central bank, this is ideal because the exit is perfectly timed, almost by definition.

Items 6 and 7 are different. The FOMC will have to decide on the pace of its open-market sales, just as it does in any tightening cycle. But both the volume and the variety of assets to be sold will probably be huge this time around. Of course, the FOMC will get the usual market and macro signals: movements in asset prices and interest rates, the changing macro outlook,

inflation and inflationary expectations, etc. But its decisionmaking will be more difficult, and more consequential than usual, because of the enormous scale of the tightening. If the Fed tightens too quickly, it may stunt or even abort the recovery. If it waits too long, inflation may gather steam. Once the Fed's policy rates get lifted off zero, short-term interest rates will presumably be the Fed's main guidepost once again—more or less as in the past.

This discussion leads naturally to Item 5 on Bernanke's list, the novel plan to offer banks new types of accounts "which are roughly analogous to certificates of deposit" (p. 8). That is, instead of just having a "checking account" at the Fed, banks will be offered the option of buying various "CDs." But here's the wrinkle: Unlike their checking account balances at the Fed, the CDs will *not* count as official reserves. Thus, when a bank transfers money from its checking account to its saving account, as individuals do all the time, *bank reserves will simply vanish*.

The potential utility of this new instrument to a central bank wanting to drain reserves is evident. The Fed has announced its intention to auction off fixed volumes of CDs of various maturities, probably ranging from one to six months. Such auctions would give it perfect control over the quantities but leave the corresponding interest rates to be determined by the market. Frankly, I wonder why these new fixed-income instruments would be attractive to banks since they cannot be withdrawn prior to maturity, do not constitute reserves, and cannot serve as clearing balances. In consequence, they may have to bear interest rates higher than those on Treasury bills. We'll see.

I come, finally, to the instrument that Bernanke and the Fed seem to view as most central to their exit strategy: the interest rate paid on bank reserves. Fed officials seem to view paying interest on reserves as something akin to the magic bullet. I hope they are right, but confess to being a bit worried. Everyone recognizes that the Fed's QE operations have created a veritable

mountain of excess reserves (shown in Chart 3), which U.S. banks are currently holding voluntarily, despite the paltry rates paid by the Fed. The question is: How urgent is it—or will it become—to whittle this mountain down to size?

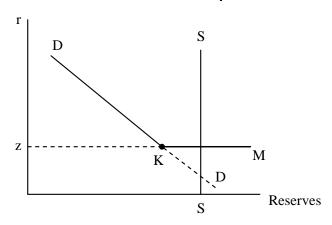
One view sees all those excess reserves as potential financial kindling that will prove inflationary unless withdrawn from the system as financial conditions normalize.²¹ We know that under normal circumstances, and before interest was paid on reserves, banks' demand for excess reserves was virtually zero. But now that reserves earn interest, say at a rate z which the Fed controls, banks probably won't want to reduce their reserves all the way back to zero. Instead, excess reserves now compete with other very short-term safe assets, such as T-bills, in banks' asset portfolios. 22 Indeed, one can argue that, for banks, reserves are now almost perfect substitutes for T-bills. So excess reserve holdings won't have to fall all the way back to zero. Rather, the Fed's looming task will be to reduce the *supply* of excess reserves at the same pace that banks reduce their demands for them. The questions are how fast that will be and how far the process will go. Notice that, as the Fed's liabilities shrink, so must its assets. So as it reduces bank reserves, the Fed must also reduce some of the loans and/or less liquid assets now on its balance sheet.

There is, however, an alternative view that argues that the large apparent "overhang" of excess reserves is nothing to worry about. Specifically, once the relevant market interest rate (r) falls to the level of the interest rate paid on reserves (z), the demand for excess reserves becomes infinitely elastic (horizontal) at the opportunity cost of zero (r-z=0), making the

See, for example, Meltzer (2010) and Taylor (2009).
 They will soon also complete with the new CDs discussed just above.

effective demand curve DKM rather than DD in Chart 6.23 Another way to state the point is to note that banks will not supply federal funds to the marketplace at any rate below z because they can always earn z by depositing the funds with the Fed.

Chart 6 **Interest Rate Floor System**



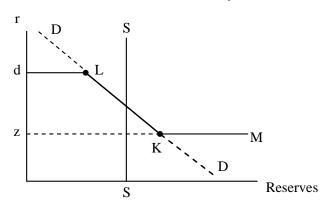
As Chart 6 shows, as long as the (vertical) supply curve of reserves, SS, which the Fed controls, cuts the demand curve in its horizontal segment, KM, the quantity of reserves should have no effect on the market interest rate, which is stuck at z. Therefore, the quantity of reserves should presumably have no effects on anything else, either. Infinitely elastic demand presumably means that any volume of reserves can remain on banks' balance sheets indefinitely without kindling inflation. It also means that the Fed's exit decisions should concentrate on how quickly to shrink the assets side of its balance sheet. The liabilities side, in this view, is the passive partner and matters little per se.

The idea of establishing either an interest rate *floor*, as depicted in Chart 6, or an interest corridor, as depicted in Chart 7 below, may become the Fed's new operating procedure. 24 The corridor system starts with the floor just explained and adds a ceiling above which the funds

See, for example, Keister, Martin, and McAndrews (2008) or Keister and McAndrews (2009).
 Bernanke (2010a, p. 9n) elucidates the corridor idea.

rate cannot go. That ceiling is the Fed's discount rate, d, because no bank will pay more than d to borrow federal funds in the marketplace if it can borrow at rate d from the Fed. The Fed's policymakers can then set the upper and lower bounds of the corridor (d and z) and let the funds rate float--whether freely or managed--between these two limits. Under such a system, the lower bound—the rate paid on reserves, z—could become the Fed's active policy instrument, with the discount rate set mechanically, say, 100 basis points or so higher.

Chart 7
Interest Rate Corridor System



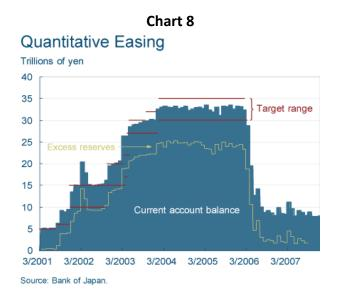
If the federal funds rate is free to float within the corridor, rather than stuck at the floor or ceiling, the Fed would be able to use it as a valuable information variable. If the funds rate traded up too rapidly, that would indicate the Fed was withdrawing reserves too quickly, creating more scarcity than it wants. If funds traded down too far, that would indicate that reserves were too abundant, that is, the Fed was withdrawing them too slowly. Such information should help the Fed time its exit.

²⁶ There is an interesting sidelight here for Fed aficionados: At present, authority to set the discount rate and the rate paid on reserves resides with the Board of Governors, not the FOMC, which sets the funds rate.

²⁵ Obviously, this requires that discount window lending not be rationed by, e.g., window guidance or limited by "stigma."

Quantitative easing and tightening in Japan

Quantitative easing in Japan, the only relevant historical precursor, began in March 2001 and ended in March 2006. (See Chart 8.) The Bank of Japan (BoJ) drove the overnight interest rate to zero and then pledged to keep it there until deflation ended, mainly by flooding the banking system with excess reserves. To create all those new reserves, the BoJ bought mostly Japanese government bonds (JGBs). As mentioned earlier, the central idea behind QE in Japan was to stimulate the economy by proliferating reserves and flattening the (risk-free) yield curve, not by decreasing risk spreads.²⁷



In fact, long bond rates did fall. But it is difficult to know how much of the decline was due to the BoJ's purchases and how much was due to its pledge to keep short rates near zero for a long while. A survey of empirical research on the effects of Japan's QE programs by Ugai (2006) concluded that the evidence "confirms a clear effect" of the commitment policy on short and

²⁷ There were some purchases of private assets, but the BOJ concentrated on JGBs.

medium-term interest rates but offers only "mixed" evidence that "expansion of the monetary base and altering the composition of the BOJ's balance sheet" had much effect.²⁸

In any case, one of the more interesting and instructive aspects of QE in Japan may be how quickly it was withdrawn. Chart 8 shows that banks' excess reserves climbed gradually from about 5 trillion yen to about 33 trillion yen over the course of about two and a half years, but then fell back to only about 8 trillion yen over just a few months in 2006. Such an abrupt withdrawal of central bank money was, I suppose, driven by fears of incipient inflation, which was curious given Japan's recent deflationary history; in any case, inflation never showed up. While the suddenness of the BoJ's exit did not kill the economy, whether it damaged the Japanese economy's ability to stage a strong recovery is an open question.

In the case of the Fed, the massive increase in bank reserves after the Lehman bankruptcy came very quickly, as Chart 3 showed. The shrinkage, of course, has yet to begin. But my guess is that it will be gradual. If so, the Fed's pattern (up fast, down slow) will be just the opposite of the BOJ's (up slow, down fast). My second guess is that the Fed's more gradual withdrawal of QE will not unleash strong inflationary forces. And if that is correct, my third guess follows: History will judge the Fed's course the wiser one. But all this is in the realm of conjecture right now. History will unfold at its own pace.

Implications for central bank independence

Because many of the Fed's unorthodox quantitative easing policies put taxpayer money at risk, these policies constituted quasi-fiscal operations—equivalent to investing government

19

²⁸ The quotations are from the paper's abstract.

funds in risky assets.²⁹ But there was one big difference: Congress did not appropriate any money for this purpose. Some congressmen and senators are quietly happy that the Fed took these extraordinary actions at its own initiative. After all, doing so saved them from some politically horrific votes. ("Would you please vote \$180 billion for AIG, Senator?") But others complain bitterly that the Fed usurped authority that the Constitution reserves for Congress.

On that last point, it is worth quoting Section 13(3) of the Federal Reserve Act at some length, for it was invoked to justify these actions. It reads:³⁰

In unusual and exigent circumstances, the Board of Governors of the Federal Reserve System, by the affirmative vote of not less than five members, may authorize any Federal reserve bank, during such periods as the said board may determine, ... to discount for any individual, partnership, or corporation, notes, drafts, and bills of exchange when such notes, drafts, and bills of exchange are indorsed or otherwise secured to the satisfaction of the Federal Reserve bank. (emphasis added)

The three bold-faced phrases emphasize the three salient features of this section. First, the circumstances must be extraordinary ("unusual and exigent"). Second, the law allows the Fed to lend to pretty much anyone, without restriction, as long as it takes good collateral. Third, the Fed itself gets to judge whether the collateral is good. In a system of government founded on checks and balances, that constitutes an extraordinary grant of power. But reading the law does at least answer one narrow question: The Fed did *not* overstep its legal authority; that authority was and is extremely broad.

The real question is whether Section 13(3) grants the central bank too much unbridled power. My tentative answer is yes, especially since 13(3) interventions tend to put taxpayer funds at risk and to be institution-specific—two characteristics that make them inherently political. Still, getting timely congressional votes to address "unusual and exigent" circumstances can be very difficult. Remember, TARP failed on the first vote. Balancing those

³⁰ Section 13(3) was added to the Federal Reserve Act in 1932 and last amended in 1991.

²⁹ At the margin, every dollar the Fed losses is the taxpayers' money.

two considerations leads me to recommend something similar to what is in the House and Senate bills: In order to invoke Section 13(3) powers, the Fed should need approval from some other authority, such as the Secretary of the Treasury, acting on behalf of the president. Then, as soon as is practicable, the Fed should report to the two banking committees of Congress on exactly what it did, why it made those decisions, and whether it expects to incur any losses on the transactions. Those two steps would go a long way toward filling the democracy deficit.

But the broader question is this: How far *beyond* conventional monetary policy should the doctrine of central bank independence be extended? Remember, the Federal Reserve has never had nearly as much independence in the sphere of bank supervision and regulation, where it shares power with three other federal banking agencies, as it has in monetary policy. So, for example, if the Fed were to be made the systemic risk regulator, should it be as independent in that role as it is in monetary policy? Or should it be given something more like "first among equals" status? It's a fair question, without a clear answer.

Another variant of the same question arises when some of the quasi-fiscal operations justified by Section 13(3) *are* the Fed's monetary policy. Such a situation is, of course, not hypothetical. Since December 2008, the FOMC's undisputed control of the federal funds rate has given it no leverage over the economy whatsoever because the funds rate is constrained to essentially zero, and hence immobilized. Indeed, one might argue that, until just recently, the Fed's most important monetary policy instruments were its asset purchases.³³

³¹ Both bills require the approval of the proposed Financial Stability Oversight Council, which is to be chaired by the Secretary of the Treasury. The House bill also requires explicit approval from the Secretary.

³² Probably, this report should be kept confidential for a while, as both bills recognize.

³³ Both the House and Senate bills draw sharp distinctions between Section 13(3) lending to specific institutions, which would be prohibited, and more generic Section 13(3) lending aimed at markets, which would be allowed.

Wrapping up

When the FOMC met on August 7, 2007 and declared that inflation was still a bigger threat than unemployment, no one could have guessed what the coming years would bring. When the FOMC met on September 16, 2008, the day after the Lehman bankruptcy, probably no one imagined what the Fed would wind up doing over the next six months. The quantitative easing policies that began as a trickle in 2007, but became a flood after the Lehman failure, may have changed the Fed forever. They have also raised numerous questions about its policy options, its operating procedures, and its position within the U.S. government.

The Fed's entrance strategy into quantitative easing was haphazard and crisis-driven at first, though it became more orderly and thoughtful as time went by. It was a wonderful example, I think, of learning by doing. But the Fed now finds itself on an alien planet, with a near-zero funds rate, a two-trillion-dollar balance sheet, a variety of dodgy assets, the wall between the Fed and the Treasury punctured if not demolished, Congress up in arms, and its regulatory role up in the air.

Your mission, Mr. Bernanke, since you've chosen to accept it, is to steer the Federal Reserve back to planet Earth, using as principal aspects of your exit strategy some new instruments you have never tried before. As always, should you or any member of the Fed fail, the Secretary and Congress will disavow all knowledge of your actions. This lecture will self-destruct in five seconds. Good luck, Ben.

LIST OF REFERENCES

- Bernanke, Ben S. 2009a. "Semiannual Monetary Policy Report to the Congress," testimony before the Committee on Financial Services, U.S. House of Representatives, Washington, D.C., July 21, 2009.
- Bernanke, Ben S. 2009b. "The Federal Reserve's Balance Sheet: An Update," speech at the Federal Reserve Board Conference on Key Developments in Monetary Policy, Washington, D.C., October 8, 2009.
- Bernanke, Ben S. 2010a. "Federal Reserve's exit strategy," Testimony before the Committee on Financial Services, U.S. House of Representatives, Washington, D.C., February 10, 2010.
- Bernanke, Ben S. 2010b. Statement before the Committee on Financial Services, U.S. House of Representatives, Washington, D.C., March 25, 2010.
- Blinder, Alan S. 2004. *The Quiet Revolution: Central Banking Goes Modern.* New Haven, CT: Yale University Press.
- Curdia, Vasco and Michael Woodford. 2010. "The Central-Bank Balance Sheet as an Instrument of Monetary Policy," processed, Columbia University, March.
- Friedman, Milton. 1968. "The Role of Monetary Policy," *American Economic Review* (58:1), March, pp. 1-17
- Keister, Todd, Antoine Martin, and James McAndrews. 2008. "Divorcing Money from Monetary Policy," *Economic Policy Review*, Federal Reserve Bank of New York, September 2008, pp. 41-56.
- Keister, Todd and James McAndrews. 2009. "Why Are Banks Holding So Many Excess Reserves?," *Current Issues in Economics and Finance*, Federal Reserve Bank of New York, December 2009, pp. 1-10.
- Krugman, Paul R. 1998. "It's Baaack: Japan's Slump and the Return of the Liquidity Trap," Brookings Papers on *Economic Activity*, 2: 137-205. Washington, D.C.: Brookings Institution Press.
- Metlzer, Allan. 2010. "The Fed's Anti-Inflation Exit Strategy Will Fail," *The Wall Street Journal*, January 27.
- Modigliani, Franco, and Richard Sutch. 1966. "Innovations in Interest Rate Policy," *American Economic Review*, 56 (March): 178-197.

- Reifschneider, David, and John C. Williams. 2002. "Board Staff Presentation to the FOMC on the Implications of the Zero Bound on Nominal Interest rates." Federal Reserve Board, January 29, 2002.
- Svensson, Lars E.O. 2003. "Escaping from a Liquidity Trap and Deflation: The Foolproof Way and Others," *Journal of Economic Perspectives*, 17(4, Fall): 145-166.
- Taylor, John B. 2010. "An Exit Rule for Monetary Policy," processed, Stanford University, February.
- Taylor, John B. 2009. "The Need for a Clear and Credible Exit Strategy," in John Ciorciari and John Taylor (eds.), *The Road Ahead for the Fed*, Hoover Press, Stanford, CA.
- Taylor, John B., and John C. Williams. 2009. "A Black Swan in the Money Market," *American Economic Journal: Macroeconomics*, 1(1): 58–83.
- Ugai, Hiroshi. 2006. "Effects of the Quantitative Easing Policy: A Survey of the Empirical Evidence," Bank of Japan Working Paper No. 06-E-10, July.